#### A.S.B.A.S.J.S.MEMORIAL COLLEGE, BELA (ROPAR)

Alumni feedback form on curriculum for the Academic session 2019-2020(odd semester).

#### **GRAPHICALLY RERESENTATION:**

Parameter 1 (P1): You feel proud to be associated with Alumni Association of the college

Parameter 2(P2): Admission procedure

Parameter 3 (P3): Fee structure

Parameter 4 (P4): Infrastructure and Lab facilities

Parameter 5(P5): Faculty

Parameter6 (P6): Quality of support material

Parameter 7(P7): Library

Parameter 8(P8): Canteen Facilities

Parameter 9(P9): Hostel Facilities

Parameter 10(P10): Environment

Parameter 11(P11): Research projects

Parameter 12(P12): Innovative teaching learning methodologies

Parameter 13(P13): Was the principal and teachers cooperative and accessible

Parameter 14(P14): Seminars and Workshop

Parameter 15(P15): Relevance of curriculum in your Job

Parameter 16(P16): Need any chance in curriculum and syllabus

(Please mention in suggestions

Parameter 17(P17): Placements

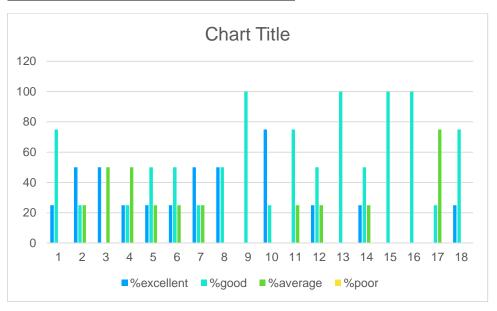
Parameter 18(P18): Overall Rating of the College

### **HUMANITIES DEPARTMENT:**

| Sr.no. | Curriculum Evaluation points   | Response in % |      |         |      |  |
|--------|--|---------------|------|---------|------|--|
|        |  | Excellent     | Good | Average | Poor |  |
| 1      | You feel proud to be associated with Alumni Association of the college     | 25            | 75   | 0       | 0    |  |
| 2      | Admission procedure  | 50            | 25   | 25      | 0    |  |
| 3      | Fee structure  | 50            | 0    | 50      | 0    |  |
| 4      | Infrastructure and Lab facilities  | 25            | 25   | 50      | 0    |  |
| 5      | Faculty  | 25            | 50   | 25      | 0    |  |
| 6      | Quality of support material  | 25            | 50   | 25      | 0    |  |
| 7      | Library  | 25            | 25   | 50      | 0    |  |
| 8      | Canteen Facilities   | 50            | 50   | 0       | 0    |  |
| 9      | Hostel Facilities  | 0             | 100  | 0       | 0    |  |
| 10     | Environment  | 75            | 25   | 0       | 0    |  |
| 11     | Research projects  | 0             | 75   | 25      | 0    |  |
| 12     | Innovative teaching learning methodologies                                 | 25            | 50   | 25      | 0    |  |
| 13     | Was the principal and teachers cooperative and accessible ?                | 0             | 100  | 0       | 0    |  |
| 14     | Seminars and Workshop  | 25            | 50   | 25      | 0    |  |
| 15     | Relevance of curriculum in your Job  | 0             | 100  | 0       | 0    |  |
| 16     | Need any chance in curriculum and syllabus (Please mention in suggestions) | 0             | 100  | 0       | 0    |  |
| 17     | Placements   | 0             | 25   | 75      | 0    |  |

| Overall Rating of the College | 25 | 75 | 0 | 0 |  |
|-------------------------------|----|----|---|---|--|
|-------------------------------|----|----|---|---|--|

#### **HUMANITIES DEPARTMENT:**



x- axis represented parameters and y axis represented percentage.

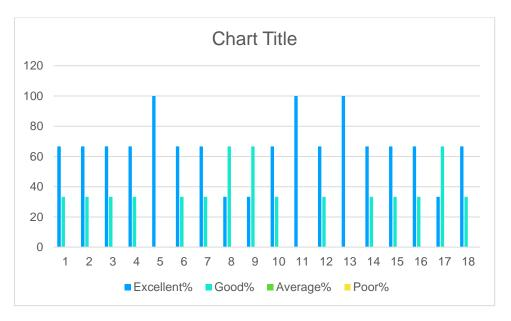
HUMANITIES department say EXCELLENT for the curriculum and other parameter regarding curriculum. 75% excellence response for hostel facilities, 75% Good response for overall rating of college.

#### **COMMERCE DEPARTMENT:**

| Sr.no. | Curriculum Evaluation points   | Response in % |      |         |      |
|--------|--|---------------|------|---------|------|
|        |  | Excellent     | Good | Average | Poor |
| 1      | You feel proud to be associated with Alumni Association of the college | 67            | 33   | 0       | 0    |
| 2      | Admission procedure  | 67            | 33   | 0       | 0    |
| 3      | Fee structure  | 67            | 33   | 0       | 0    |

| 4  | Infrastructure and Lab facilities  | 67  | 33 | 0 | 0 |
|----|--|-----|----|---|---|
| 5  | Faculty  | 100 | 0  | 0 | 0 |
| 6  | Quality of support material  | 67  | 33 | 0 | 0 |
| 7  | Library  | 67  | 33 | 0 | 0 |
| 8  | Canteen Facilities   | 33  | 67 | 0 | 0 |
| 9  | Hostel Facilities  | 33  | 67 | 0 | 0 |
| 10 | Environment  | 100 | 0  | 0 | 0 |
| 11 | Research projects  | 100 | 0  | 0 | 0 |
| 12 | Innovative teaching learning methodologies                                 | 66  | 34 | 0 | 0 |
| 13 | Was the principal and teachers cooperative and accessible ?                | 66  | 34 | 0 | 0 |
| 14 | Seminars and Workshop  | 66  | 34 | 0 | 0 |
| 15 | Relevance of curriculum in your Job  | 66  | 34 | 0 | 0 |
| 16 | Need any chance in curriculum and syllabus (Please mention in suggestions) | 33  | 67 | 0 | 0 |
| 17 | Placements   | 66  | 34 | 0 | 0 |
| 18 | Overall Rating of the College  | 66  | 34 | 0 | 0 |

# **COMMERCE DEPARTMENT:**



x- axis represented parameters and y axis represented percentage.

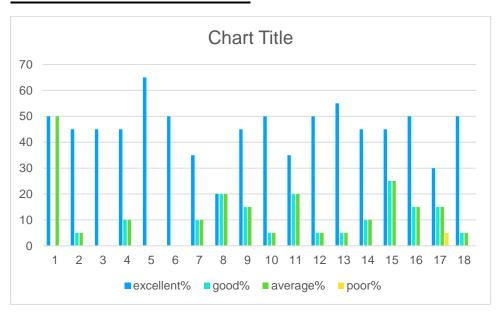
majority of alumni of commerce department say good for the curriculum and other parameter regarding curriculum.100% response of excellence for faculity, 67% responded good for admission procedure, seminor workshop.

### **SCIENCE DEPARTMENT:**

| Sr.no. | Curriculum Evaluation points   | Response in % |      |         |      |  |
|--------|--|---------------|------|---------|------|--|
|        |  | Excellent     | Good | Average | Poor |  |
| 1      | You feel proud to be associated with Alumni Association of the college | 50            | 0    | 50      | 0    |  |
| 2      | Admission procedure  | 45            | 05   | 05      | 0    |  |
| 3      | Fee structure  | 45            | 0    | 0       | 0    |  |
| 4      | Infrastructure and Lab facilities                                      | 45            | 10   | 10      | 0    |  |
| 5      | Faculty  | 65            | 0    | 0       | 0    |  |
| 6      | Quality of support material  | 50            | 0    | 0       | 0    |  |
| 7      | Library  | 35            | 10   | 10      | 0    |  |
| 8      | Canteen Facilities   | 20            | 20   | 20      | 0    |  |

| 9  | Hostel Facilities  | 45 | 15 | 15 | 0 |
|----|--|----|----|----|---|
| 10 | Environment  | 50 | 5  | 5  | 0 |
| 11 | Research projects  | 50 | 5  | 5  | 0 |
| 12 | Innovative teaching learning methodologies                                 | 55 | 5  | 5  | 0 |
| 13 | Was the principal and teachers cooperative and accessible ?                | 45 | 10 | 10 | 0 |
| 14 | Seminars and Workshop  | 35 | 20 | 20 | 0 |
| 15 | Relevance of curriculum in your Job  | 50 | 5  | 5  | 0 |
| 16 | Need any chance in curriculum and syllabus (Please mention in suggestions) | 55 | 5  | 5  | 0 |
| 17 | Placements   | 30 | 15 | 15 | 5 |
| 18 | Overall Rating of the College  | 50 | 5  | 5  | 0 |

#### **SCIENCE DEPARTMENT:**



x- axis represented parameters and y axis represented percentage.

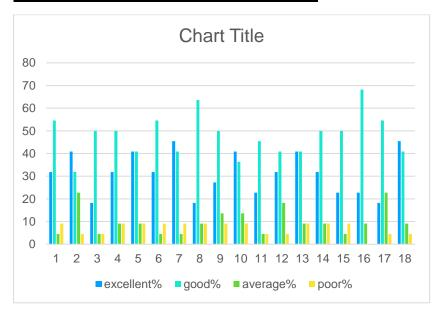
majority of alumni of science department say good for the curriculum and other parameter regarding curriculum. 65%response of excellence for faculity, 45% responded good for admission procedure, seminor workshop.

# **MATHEMATICS DEPARTMENT:**

| Sr.no. | Curriculum Evaluation points   | Response in % |      |         |      |  |
|--------|--|---------------|------|---------|------|--|
|        |  | Excellent     | Good | Average | Poor |  |
| 1      | You feel proud to be associated with Alumni Association of the college | 31            | 54   | 5       | 9    |  |
| 2      | Admission procedure  | 41            | 31   | 22      | 4    |  |
| 3      | Fee structure  | 18            | 50   | 4       | 4    |  |
| 4      | Infrastructure and Lab facilities                                      | 32            | 50   | 9       | 9    |  |
| 5      | Faculty  | 41            | 41   | 9       | 9    |  |
| 6      | Quality of support material  | 32            | 54   | 4       | 9    |  |
| 7      | Library  | 45            | 41   | 4       | 9    |  |
| 8      | Canteen Facilities   | 18            | 64   | 9       | 9    |  |
| 9      | Hostel Facilities  | 27            | 50   | 13      | 9    |  |
| 10     | Environment  | 41            | 36   | 13      | 9    |  |
| 11     | Research projects  | 22            | 45   | 04      | 04   |  |
| 12     | Innovative teaching learning methodologies                             | 31            | 40   | 18      | 04   |  |
| 13     | Was the principal and teachers cooperative and accessible ?            | 41            | 41   | 09      | 09   |  |
| 14     | Seminars and Workshop  | 32            | 50   | 9       | 09   |  |
| 15     | Relevance of curriculum in your Job                                    | 23            | 50   | 4       | 09   |  |

| 16 | Need any chance in curriculum and syllabus (Please mention in suggestions) | 23 | 68 | 9  | 0  |
|----|--|----|----|----|----|
| 17 | Placements   | 18 | 54 | 22 | 4  |
| 18 | Overall Rating of the College  | 45 | 41 | 09 | 04 |

#### **MATHEMATICS DEPARTMENT:**



x- axis represented parameters and y axis represented percentage.

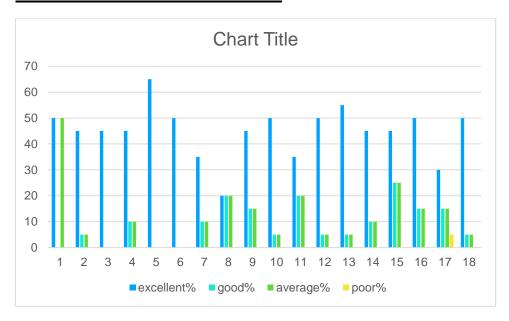
majority of alumni of MATHEMATICS department say good for the curriculum and other parameter regarding curriculum. 41% response of excellence for faculity, 41% responded good for admission procedure, seminor workshop.

# **BIOTECH DEPARTMENT:**

| Sr.no. | Curriculum Evaluation points   |           | Respon | se in % |      |
|--------|--|-----------|--------|---------|------|
|        |  | Excellent | Good   | Average | Poor |
| 1      | You feel proud to be associated with Alumni Association of the college | 50        | 0      | 50      | 0    |
| 2      | Admission procedure  | 45        | 05     | 05      | 0    |
| 3      | Fee structure  | 45        | 0      | 0       | 0    |
| 4      | Infrastructure and Lab facilities                                      | 45        | 10     | 10      | 0    |
| 5      | Faculty  | 65        | 0      | 0       | 0    |
| 6      | Quality of support material  | 50        | 0      | 0       | 0    |
| 7      | Library  | 35        | 10     | 10      | 0    |
| 8      | Canteen Facilities   | 20        | 20     | 20      | 0    |
| 9      | Hostel Facilities  | 45        | 15     | 15      | 0    |
| 10     | Environment  | 50        | 5      | 5       | 0    |
| 11     | Research projects  | 50        | 5      | 5       | 0    |
| 12     | Innovative teaching learning methodologies                             | 55        | 5      | 5       | 0    |
| 13     | Was the principal and teachers cooperative and accessible ?            | 45        | 10     | 10      | 0    |

| 14 | Seminars and Workshop  | 35 | 20 | 20 | 0 |
|----|--|----|----|----|---|
| 15 | Relevance of curriculum in your Job  | 50 | 5  | 5  | 0 |
| 16 | Need any chance in curriculum and syllabus (Please mention in suggestions) | 55 | 5  | 5  | 0 |
| 17 | Placements   | 30 | 15 | 15 | 5 |
| 18 | Overall Rating of the College  | 50 | 5  | 5  | 0 |

#### **BIOTECH DEPARTMENT:**



x- axis represented parameters and y axis represented percentage .

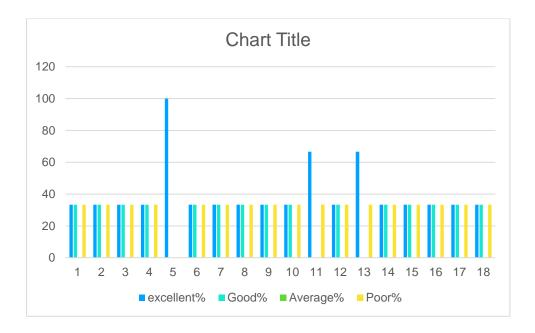
majority of alumni of department say good for the curriculum and other parameter regarding curriculum. 65% response of excellence for faculity, 45% responded good for admission procedure, seminor workshop.

#### **MANAGEMENT DEPARTMENT**

| Sr.no. | Curriculum Evaluation points | Response in % |      |         |      |
|--------|------------------------------|---------------|------|---------|------|
|        |                              | Excellent     | Good | Average | Poor |

| 1  | You feel proud to be associated with Alumni Association of the college     | 33  | 33 | 0 | 33 |
|----|--|-----|----|---|----|
| 2. | Quality and relevance of the curriculum for carrier.                       | 33  | 33 | 0 | 33 |
| 3  | Fee structure  | 34  | 33 | 0 | 33 |
| 4  | Infrastructure and Lab facilities  | 33  | 33 | 0 | 33 |
| 5  | Faculty  | 100 | 0  | 0 | 0  |
| 6  | Quality of support material  | 33  | 33 | 0 | 33 |
| 7  | Library  | 33  | 33 | 0 | 33 |
| 8  | Canteen Facilities   | 33  | 33 | 0 | 33 |
| 9  | Hostel Facilities  | 33  | 33 | 0 | 33 |
| 10 | Environment  | 33  | 33 | 0 | 33 |
| 11 | Research projects  | 66  | 0  | 0 | 33 |
| 12 | Innovative teaching learning methodologies                                 | 33  | 33 | 0 | 33 |
| 13 | Was the principal and teachers cooperative and accessible?                 | 66  | 0  | 0 | 33 |
| 14 | Seminars and Workshop  | 33  | 33 | 0 | 33 |
| 15 | Relevance of curriculum in your Job  | 33  | 33 | 0 | 33 |
| 16 | Need any chance in curriculum and syllabus (Please mention in suggestions) | 33  | 33 | 0 | 33 |
| 17 | Placements   | 33  | 33 | 0 | 33 |
| 18 | Overall Rating of the College  | 33  | 34 | 0 | 33 |

### **MANAGEMENT DEPARTMENT:**



x- axis represented parameters and y axis represented percentage.

majority of alumni of MANAGEMENT department say EXCELLENT for the curriculum and other parameter regarding curriculum.65% response of excellence for faculity, 45% responded good for admission procedure, seminor workshop.

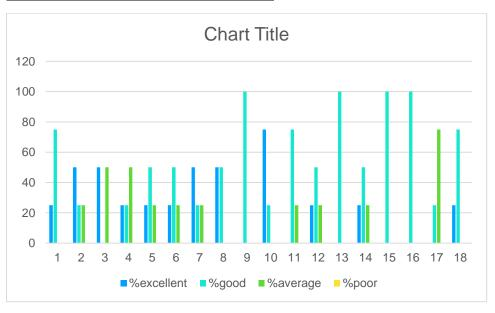
.

# **COMPUTER DEPARTMENT:**

| Sr.no. | Curriculum Evaluation points   | Response in % |      |         |      |  |
|--------|--|---------------|------|---------|------|--|
|        |  | Excellent     | Good | Average | Poor |  |
| 1      | You feel proud to be associated with Alumni Association of the college | 25            | 75   | 0       | 0    |  |
| 2      | Admission procedure  | 50            | 25   | 25      | 0    |  |
| 3      | Fee structure  | 50            | 0    | 50      | 0    |  |
| 4      | Infrastructure and Lab facilities                                      | 25            | 25   | 50      | 0    |  |
| 5      | Faculty  | 25            | 50   | 25      | 0    |  |

| 6  | Quality of support material  | 25 | 50  | 25 | 0 |
|----|--|----|-----|----|---|
| 7  | Library  | 25 | 25  | 50 | 0 |
| 8  | Canteen Facilities   | 50 | 50  | 0  | 0 |
| 9  | Hostel Facilities  | 0  | 100 | 0  | 0 |
| 10 | Environment  | 75 | 25  | 0  | 0 |
| 11 | Research projects  | 0  | 75  | 25 | 0 |
| 12 | Innovative teaching learning methodologies                                 | 25 | 50  | 25 | 0 |
| 13 | Was the principal and teachers cooperative and accessible ?                | 0  | 100 | 0  | 0 |
| 14 | Seminars and Workshop  | 25 | 50  | 25 | 0 |
| 15 | Relevance of curriculum in your Job  | 0  | 100 | 0  | 0 |
| 16 | Need any chance in curriculum and syllabus (Please mention in suggestions) | 0  | 100 | 0  | 0 |
| 17 | Placements   | 0  | 25  | 75 | 0 |
| 18 | Overall Rating of the College  | 25 | 75  | 0  | 0 |

# **COMPUTER DEPARTMENT:**



x- axis represented parameters and y axis represented percentage.

majority of alumni of COMPUTER department say EXCELLENT for the curriculum and other parameter regarding curriculum.65% response of excellence for faculity, 67% responded good for admission procedure, seminor workshop.

.